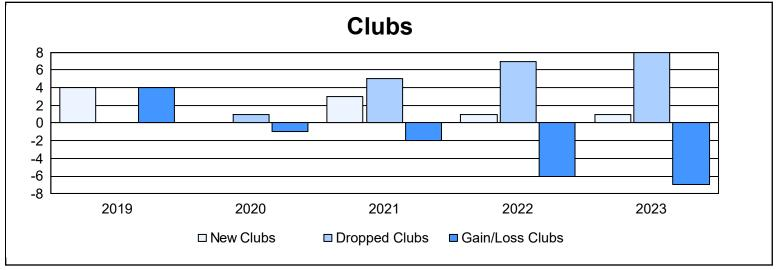
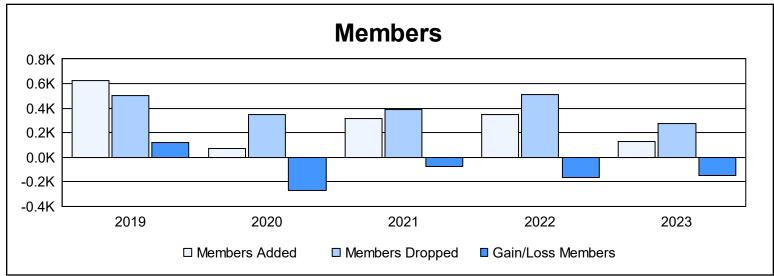
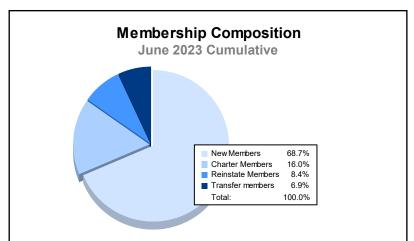
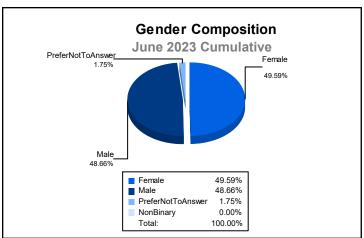
District LA 4 As of June 2023 Cumulative

Year	New Clubs	Dropped Clubs	Gain/ Loss Clubs	New Members	Charter Members	Reinstate Members	Transfer Members	Total Member Added	Total Members Dropped	Gain/ Loss Members
2018-2019	4	0	4	317	166	134	5	622	501	121
2019-2020	0	1	-1	44	18	5	5	72	346	-274
2020-2021	3	5	-2	220	68	20	8	316	388	-72
2021-2022	1	7	-6	180	56	104	5	345	507	-162
2022-2023	1	8	-7	90	21	11	9	131	277	-146
Average	2	4	-2	170	66	55	6	297	404	-107









MBR0065 Page 2 of 2 5/10/2024 0:26:54PM